

ATND931aC & ATND931aWC Cardioid Condenser Gooseneck Microphone with Dante[™] Network Output



Network Microphones

Features

- Wall/ceiling plate power module with Dante[™] network output permits permanent installation in standard, 2-gang electrical box and direct connection to the network via Ethernet cable
- Uniform cardioid polar pattern with 120° acceptance angle
- · Low-profile design with low-reflectance finish for minimum visibility
- · Superior off-axis rejection for maximum gain before feedback
- Logic input accepts external switch for connection to the Dante[™] network
- UniGuard[®] RFI-shielding technology offers outstanding rejection of radio frequency interference (RFI)
- UniSteep[®] filter provides a steep low-frequency attenuation to minimize pickup of undesired ambient noise
- Easy-to-adjust, rugged, small-diameter gooseneck with virtually no "memory" permits quick positioning into desired shape
- Available interchangeable elements permit angle of acceptance from 90° to 360°
- Ideal for boardrooms, school and government settings, teleconferencing, houses of worship and other installed applications
- Available in two colors: black (ATND931aC) and white (ATND931aWC)

Description

The ATND931aC is a wide-range miniature condenser microphone with a cardioid polar pattern. It is designed for quality sound reinforcement. The small-diameter gooseneck design permits highly flexible positioning while maintaining a smooth, well-contoured appearance. The combination of small size and excellent response makes the microphone ideal for boardrooms, school and government settings, teleconferencing, houses of worship and other installed applications.

The microphone is equipped with UniGuard® RFI-shielding technology, which offers outstanding rejection of radio frequency interference (RFI).

The microphone's cardioid polar pattern provides a 120° angle of acceptance. Additional interchangeable elements with omnidirectional (360°), hypercardioid (100°) and MicroLine[®] (90°) pickup patterns are available.

The microphone's free end connects to the provided ATND8734a Dante-enabled wall/ ceiling plate power module via a special TA3F-type connector designed to optimize RFI immunity. The power module features a removable, circular cover plate that can be painted with commercially available spray paint. The power module includes an RJ-45 output jack for easy connection to the network via CAT5e (or better) cable. Additionally, logic input screw terminals accept an external switch for connection to the Dante[™] network.

The power module is equipped with an 80 Hz low-cut UniSteep[®] filter, three-position input gain level selector (+30 dB, +40 dB and +50 dB), and red/green LED status

indicator, which can all be controlled remotely via third-party software.* Default settings for the power module are as follows: low-cut filter off, +40 dB input gain, LEDs off.

The microphone is enclosed in a rugged housing with a low-reflectance black finish and comes equipped with a wall/ceiling plate power module and a two-stage foam windscreen. The microphone is also available with white housing and windscreen as the ATND931aWC.

Installation and Operation

A uniform 120° angle of acceptance provides well-balanced audio pickup. The microphone should be located forward of the front-most source, above the rear-most source, and "aimed" between them. Increasing the height of the mic above the sources will tend to equalize sound levels between them, but may also increase background/reverberant sound pickup. When possible, the distance from the mic to the rear-most source should be no more than twice the distance to the front source, to maintain front-to-rear balance.

Width of pickup is approximately three times the distance to the closest source. If additional mics are needed for wide sources, they should be positioned apart laterally at least three times the distance to the front source, to avoid phase cancellation (Fig. 1).

The provided two-stage foam windscreen simply snaps over the head of the microphone, effectively reducing noise from wind or ventilation air currents.

The power module allows for remote control of a high-pass filter to provide easy switching from a flat frequency response to a low-end roll-off. The roll-off position reduces the pickup of low-frequency ambient noise (such as traffic, air-handling systems, etc.), room reverberation and mechanically coupled vibrations. Mic gain and LED ring color may also be controlled remotely through the power module.

The power module is equipped with logic input screw terminals which can be used to trigger functions on compatible Dante-enabled devices, such as a video camera's pan/tilt or a rooms lighting preset.

The ATND8734a wall/ceiling plate power module is designed to be mounted in a standard metal U.S. 2-gang electrical box. For safety and best performance, use the electrical box only for the ATND8734a; do not include any AC power conductors.

The power module is powered by network PoE.

Connect the TA3F-type connector on the microphone to the TB3M-type connector in the power module plate.

Avoid leaving the microphone in the open sun or in areas where temperatures exceed 110° F (43° C) for extended periods. Extremely high humidity should also be avoided.

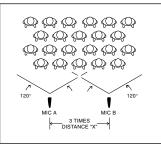


Figure 1

ATND931aC & ATND931aWC

Architect's and Engineer's Specifications

The microphone shall be a fixed-charge condenser designed for permanent installation. It shall have a cardioid polar pattern with a uniform 120° angle of acceptance and a frequency response of 30 Hz to 20,000 Hz. It shall be capable of accepting optional interchangeable elements for additional polar patterns. It shall offer outstanding rejection of radio frequency interference (RFI).

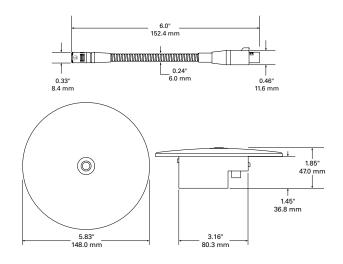
The microphone shall incorporate a special TA3F-type output connector designed to optimize RFI immunity. The output connector shall connect to a TB3M-type jack on the included power module. The output connection on the power module shall be an RJ-45 terminal using standard network protocol. Logic input screw terminals shall be provided to accept commercially available external switches. The power module shall be capable of driving a Dante audio flow. The plate power module shall be designed to mount in a standard 2-gang metal electrical box for ceiling or wall mounting. The power module shall contain an 80 Hz "low cut" switch to tailor the low-frequency response and minimize pickup of unwanted sounds; it shall be selectable remotely via third-party software.* There shall also be three gain levels (+30 dB, +40 dB, and +50 dB), selectable remotely via third-party software. The power module shall include a red/green LED ring, controllable via third-party software, and a removable, circular face plate that can be painted with commercially available spray paint.

A two-stage foam windscreen shall be included with the microphone.

The microphone shall be a small-diameter gooseneck design, with an overall length (with capsule) of 152.4 mm (6.0") and a head diameter of 8.4 mm (0.33"). Weight shall be 39 grams (1.4 oz). The microphone shall be black [white].

The Audio-Technica ATND931aC [ATND931aWC] is specified.

* For a list of compatible third-party software consult the "About Network Audio" page at Audio-Technica.com.



Specifications Element Fixed-charge back plate, permanently polarized condenser Polar pattern Cardioid 30-20.000 Hz Frequency response Low frequency roll-off 80 Hz, 18 dB/octave -15 dBu @ +30 dB gain Maximum input levels -25 dBu @ +40 dB gain -35 dBu @ +50 dB gain 68 dB, 1 kHz at 1 Pa Signal-to-noise ratio¹ Microphone: 39 g (1.4 oz) Weight Power module: 330 g (11.6 oz) Dimensions Microphone: 152.4 mm (6.0") long (with capsule), 8.4 mm (0.33") head diameter, 11.6 mm (0.46") base diameter Power module: 148.0 mm (5.83") diameter x 47.0 mm (1.85") depth Output connector Power module: RJ-45 Physical level: standard Ethernet Dante network Connector: single RJ45 Cable quality: Shielded CAT5 or CAT6 recommended Transmission speed: 100 Mbps ESE-0 omnidirectional (360°) Optional interchangeable elements ESE-H hypercardioid (100°) ESE-ML MicroLine® (90°) Audio-Technica case style M41 Accessories furnished ATND931aC ATND8734a wall/ceiling plate power module with Dante[™] network output; AT8109 two-stage foam windscreen ATND931aWC ATND8734a wall/ceiling plate power

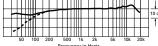
In the interest of standards development, A.T.U.S. offers full details on its test methods to other industry professionals on reques

1 Pascal = 10 dynes/cm² = 10 microbars = 94 dB SPL

1 Typical, A-weighted, using Audio Precision System One

Specifications are subject to change without notice





LEGEND polar pattern









Audio-Technica Corporation www.audio-technica.com ©2018 Audio-Technica